

## Maestral, IGP Gard, Rosé, 2022

IGP Gard, France

*The 2022 vintage was characterised by a very dry winter, with the vegetative cycle of the vines resuming very early in March. Spring saw abundant flowering, but was marked in June by severe hail in and around Laudun, which affected many plots. The summer was very dry, resulting in a high-quality harvest, with beautifully aromatic rosés, reds with high tannin potential and rich, flavoursome whites.*

### PRESENTATION

This cuvée, Maestral, owes its name to the Occitan dialect meaning the Mistral, the wind that blows down the Rhone valley. This cuvée honours the singularity of the terroir that makes up the Gard vineyards. This wine is therefore born from a selection of plots in order to highlight the qualitative aspect of this indication, and to sublimate the typicity of the terroir which makes the wines of our House so unique.

### LOCATION

The vineyard is located in southeastern France on the right bank of the Rhône near the villages of Laudun and Chusclan in the alluvial plain of the Rhône.

### TERROIR

Sandy and silty soils with exposure to the Mistral wind.

### WINEMAKING

Blend of wines from direct pressing and bleeding. Traditional vinification at low temperatures (13 to 16°C).

### VARIETALS

Grenache noir, Merlot, Syrah

### 13 % VOL.

Contains sulphites. Does not contain egg or egg products. Does not contain milk or milk-based products.

### SERVING

Serving temperature 10-12°C.

### AGEING POTENTIAL

Enjoy all year long

### VISUAL APPEARANCE

A wine with a bright, delicate coral pink colour.

### AT NOSE

A nose, with notes of red fruits (raspberry, strawberry), which is revealed.

### ON THE PALATE

Just as delicious and indulgent on the palate.





### CLASSIC FOOD AND WINE PAIRINGS

Aperitif, White meat, Red meat



Type of bottle						Volume (ml)	item code	Bottle barcode	Case barcode		
Estela						750		3 365 385 004 751	3365388004482		
Palette Europe	Units per case	Units per pallet	Layers per pallet	Cases per layers	Btl weight (kg)	Case weight (kg)	Pallet weight (kg)	Btl height (cm)	Btl diameter (cm)	Case dimensions (H*L*P cm)	Pallet dimensions (H*L*P cm)
EPAL	6	456	4	19	1,4308	8,5850	652,4630	33	8,4	33,7*17,4*25,9	146*80*120



**European Specific Range**  
 201 route d'Orsan, 30200 Chusclan  
 Tel. 04 66 90 53 44 - celine.belin@sinnae.fr  
 sinnae.fr/    

ABUSE OF ALCOHOL IS DANGEROUS FOR YOUR HEALTH. DRINK RESPONSIBLY.

