



Domaine du Grès, AOC Côtes du Rhône Villages Laudun, Red, 2021

AOC Côtes du Rhône Villages Laudun, Vallée du Rhône, France

After a dry winter, with the soil mineralising under the best possible conditions, the early spring was marked by frosts which had a severe impact on the Côtes du Rhône vineyards. Despite this, the terroirs of Maison Sinnae were relatively spared, which enabled the vegetative cycle to get underway with average earliness. The rather rainy spring gave rise to abundant flowering. This produced fresh, taut rosés, powerful, tannic reds and an exceptional white vintage.

PRESENTATION

Three generations of a family story perpetuated by two brothers who strive to respect what their family and nature has left them. The brothers know how to listen to their land and to nature and have chosen the path of reasoned agriculture.

TERROIR

The cuvée comes from a mixed terroir of rolled pebbles ("galets roulés"), sand and red sandstone-the origin of the name of this Domain). These soils are common for the region.

WINEMAKING

100% classic vinification (destemmed and crushed grapes), fermentation at 25°C and regular supply of oxygen during vinification.

VARIETALS

Carignan, Grenache noir, Syrah

14,5 % VOL.

Contains sulphites. Does not contain egg or egg products. Does not contain milk or milk-based products.

SERVING

Serving temperature 15-17°C.

AGEING POTENTIAL

2 to 3 years

VISUAL APPEARANCE

This wine has a beautiful intense colour with garnet reflections.

AT NOSE

On the nose, red fruit and spice aromas mingle.

ON THE PALATE

The palate is just as seductive with fat and fruity notes that harmonises with round tannins.

CLASSIC FOOD AND WINE PAIRINGS





Cheese, White meat, Red meat



Type of bottle				Volume (ml)		item code		Bottle barcode		Case barcode	
Domaine				750				3 365 385 000 616		3760012979042	
Palette Europe	Units per case	Units per pallet	Layers per pallet	Cases per layers	Btl weight (kg)	Case weight (kg)	Pallet weight (kg)	Btl height (cm)	Btl diameter (cm)	Case dimensions (H*L*P cm)	Pallet dimensions (H*L*P cm)
EPAL	6	630	5	21	1,3817	8,2900	870,4535	29,6	8,24	30,7*16,8*25,3	160*80*120



European Specific Range

201 route d'Orsan, 30200 Chusclan
Tel. 04 66 90 53 44 - celine.belin@sinnae.fr
sinnae.fr/    

ABUSE OF ALCOHOL IS DANGEROUS FOR YOUR HEALTH. DRINK RESPONSIBLY.

